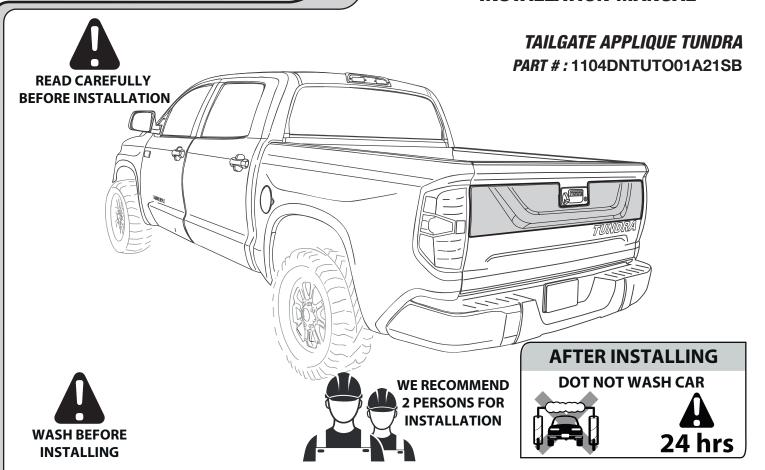


Tundra 2014-2021

INSTALLATION MANUAL













CHECK LIST

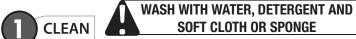
*Already installed in the part

ITEM	DESCRIPTION	DRAWING	AMOUNT
A	* VHB TAPE		Included in the parts
В	GREASE PENCIL	GREASE PENCIL	1 pc
С	ADHESION PROMOTER		1 pc



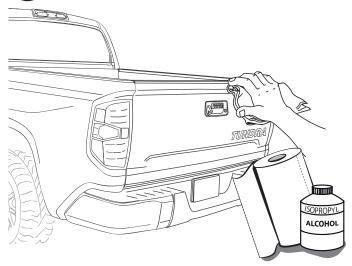
Tundra 2014-2021

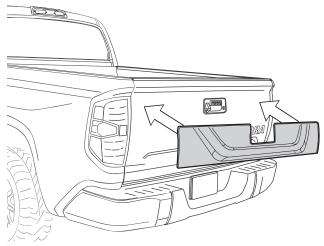
INSTALLATION MANUAL

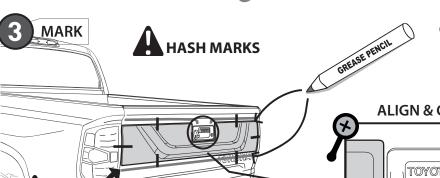












DRAW CENTER HASH MARK WITH GREASE PENCIL ON APPLIQUE AND SHEET METAL, THIS WILL ENSURE **APPLIQUE WILL BE CENTERED TO GREASE PENCIL OUTLINE.**



ALIGN & CENTER TOYOTA

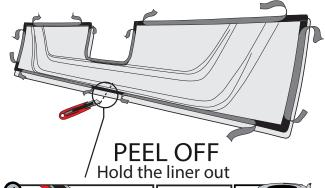
> A full surface contact between tape and substrate is decisive for good adhesion performance. Contact is achieved by applying pressure. In practice a pressure between 40 and 50 N/cm² is usually needed and an application temperature between 25 and 45 °C or 77 and 113 °F is also necessary. During application, addon parts and tapes must have the similar temperature.

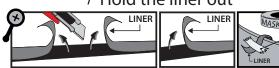


Tundra 2014-2021

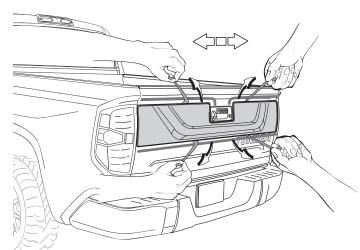
INSTALLATION MANUAL



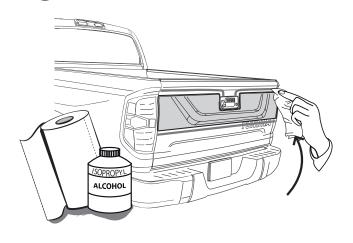


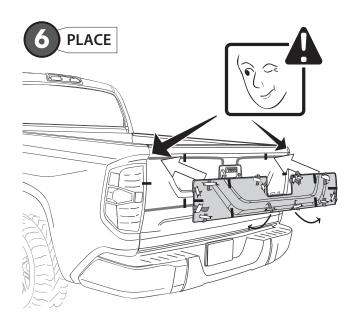




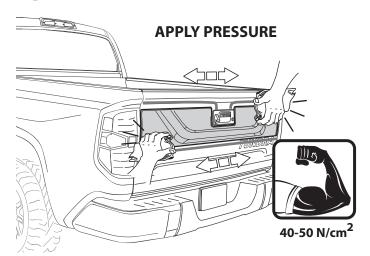












INSTALLED PART

